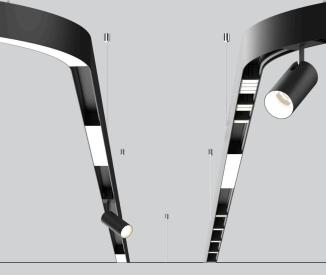
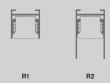
R-LINE [®] TRACK WITH UPLIGHT



CHANNEL



PERFORMANCE

- Modular 48V track system
- Combine linear, curve, and track
- Patented technology for curved track

rve

CONFIGURATIONS

Linear	Corner	Cu

MOUNTING



Indirect Suspended

INSET OPTIONS





Catalog Number Example

RLTR-R1-PDT-BLWH-27K-C90-BW-48V-010V-2C-700LF-8W-LS-M90-02-B1

PRODUCT

R1 Track 1" track	RLTR-R1
R2 Track 2" track	RLTR-R2

B MOUNTING

Pendant Cable	РDТ
Pendant Stem available Q1 2024	STM
Custom Mount	ХХХ
custom mount, please contact XAL	

O HOUSING COLOR

Black RAL9005	B L
White RAL9016	WH
Custom RAL	X X
custom RAL, please contact XAL	

PENDANT HARDWARE COLOR

sub option		
Black	BL	
White	_WH	
power feed, stem & canopy cover only; AC cable &		
barrel mount come in silver		

D UPLIGHT CCT/CRI

2700K / CRI >90	27K-C90
3000K / CRI >90	30K-C90
3500K / CRI >90	35K-C90

G UPLIGHT LENS

Opal	ΟP
Batwing	BW

VOLTAGE

48V low constant voltage	48V	
remote driver required (see driver cutsheet)		

DIMMING

0-10V 1% dimming 0 1 0 V

G CIRCUIT

 2 Circuit (1) circuit track, (1) circuit uplight
 2 C

 3 Circuit (2) circuit track, (1) circuit uplight
 3 C

 uplight is always on seperate circuits

UPLIGHT OUTPUT

350 lm/ft. 4w/ft.	350LF-4WF
700 lm/ft. 8W/ft.	700LF-8WF

O SHAPE/PATTERN

Linear	ST
L-Shape (90°)	LS
□-Shape rectangular shape (90°)	RS
U-Shape (90°)	US
Z-Shape (90°)	ΖS
Custom Pattern	СΡ
custom angles and patterns, please contact XAL	

O CORNERS

No Corners	*
Mitered 90°	M90
Curved Radius 18"/90°	R 1 8
Curved Radius 24"/90°	R 2 4
Curved Radius 36"/90°	R36
custom radius and angles, please contact XAL	
*leave empty	

IDIMENSIONS 1' increments only

2' 0" min. length	0 2
4' 0"	04
6' 0"	06
8' 0"	08
Shape / Pattern	ХХ
Custom	ХХ
custom pattern, please contact XAL	

Optional Accessories

ships seperately

BLIND COVERS

Blind Cover 1" flush with R1 track	в	1				
Blind Cover 2" available Q1 2024	В	2				
includes field cuttable blind cover (end to end)						

Other Options

TRACK WITHOUT UPLIGHT

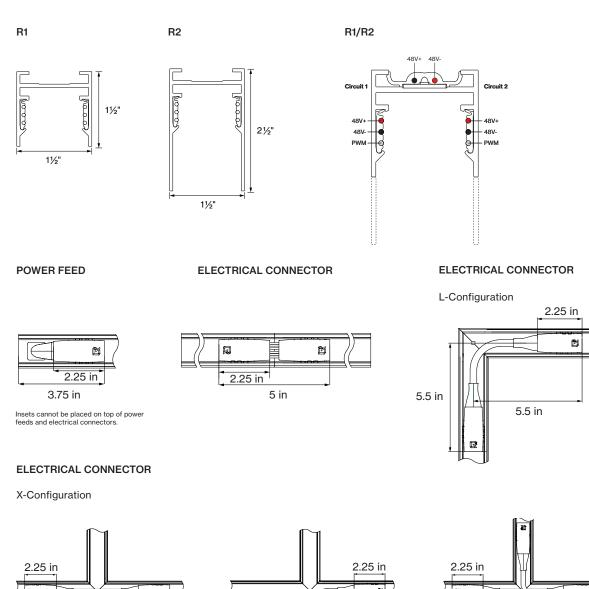
see R-Line Track cutsheet

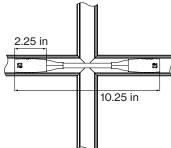
BASO basolighting.com xalusa.com

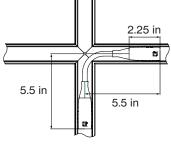


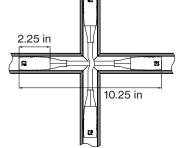
DIMENSIONS

POWER TRACK CIRCUITRY



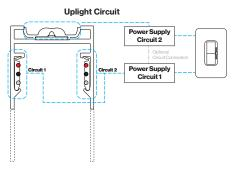




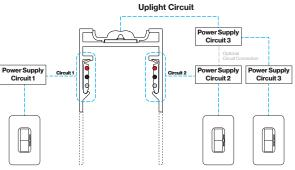


CIRCUIT DIAGRAM

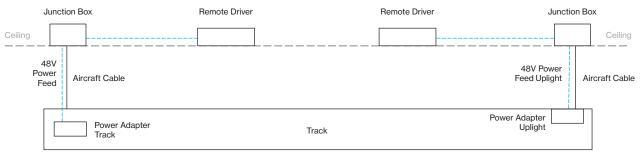
Single Circuit with Uplight (With options to control together)



Two Circuit w/ Uplight



R1/R2 PDT W/ UPLIGHT



TRACK DIAGRAM (SIDE VIEW)

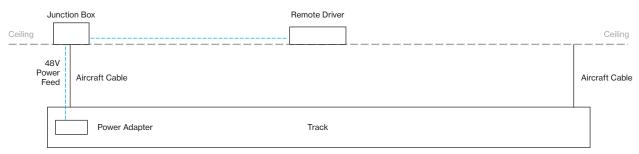
R1/R2 RTL

	48V Power Feed (in conduit by others)	Remote Driver	
Ceiling	Power Adapter	Track	Ceiling

R1/R2 SUR

48V Power Feed (in conduit by others)		.)	Remote Driver		
Ceiling			-]	Ceiling
	Power	Adapter	Track		

R1/R2 PDT



R3 PDT

